



The Collection



Contents.

Why Choose Endurance?

The Endurance Difference	Page 1
Moisture Barrier System	Page 2
Why Choose An Endurance Door?	Page 3
Locking Options	Page 5
Locking Cylinder Positions	Page 7
High Security Locking Cylinder	Page 8
£2000 Security Guarantee	Page 8
Endurance Installer Partner	Page 9
Trustpilot	Page 10
Our Recent Projects	Page 11

Our Range

The Colour Collection	Page 13
Ordering Colour Samples	Page 15
How to Create Your Dream Door	Page 16
The Classic Collection	Page 17
The Country Collection	Page 23
The Urban Collection	Page 29

Our Range

Double Doors	Page 35
Stable Doors	Page 37
Side Panels & Top Lights	Page 39

Glazing Styles & Hardware Accessories

Glazing Options	Page 41
Glazing Matrix	Page 46
Hardware Options	Page 49
Classic	Page 50
Architectural	Page 51
Heritage	Page 52
Stainless Steel	Page 53
Premium	Page 54
Forged	Page 55
Nature Range	Page 56
Lever Rose Handle	Page 57
Touch Key	Page 58
Behind Your Door	Page 59



CLASSIC COLLECTION p17



COLLECTION p23



URBAN COLLECTION P29



The Endurance difference.

Your Door. Your Style.

Each Endurance door is meticulously crafted to reflect your individual style, allowing you to showcase your personal touch at the entrance of your home. With a diverse selection of over 85 stylish door designs, 19 colors, and an impressive array of glazing and hardware accessories in our range, there's an Endurance door for every type of home and every kind of homeowner.

Built To Last.

Every component of an Endurance door has been carefully considered, with longevity and durability at the heart of everything we do. Each part of our specification has been rigorously tested, from our heat reflective doors skins to our 48mm solid timber core, to ensure that your Endurance door will stand the test of time.

We're Proud Of Where We've Come From.

For more than 30 years, our dedicated team has been crafting robust engineered timber doors from our manufacturing facility in North Lincolnshire. Currently, we have a workforce of over 300 local people, each proud to contribute to the production of the UK's most enduring, stylish, and secure entrance doors.

Moisture barrier system.

Our unique Moisture Barrier System is concealed within the foot of every Endurance door, completely protecting the solid timber core from moisture ingress.

48mm solid timber core.

The Endurance door's heavyweight construction sets it apart, weighing up to 40% more than other composite doors. When you close your Endurance door, the solid clunk assures you that your home is protected by the sturdiest and most secure entrance door on the market.

100% Solid

Unlike other composite doors that may incorporate timber sub-frames or foam, an Endurance door is comprised of 100% solid timber. Count on your Endurance door to maintain its shape, resisting bending and twisting that other composite doors may succumb to.

Keeps Your Home Warm

With its solid core, an Endurance door goes beyond standard features, prolonging the warmth in your home. Engineered with robust construction and premium materials, it effectively retains heat, bolstering energy efficiency and guaranteeing a snug living environment.

Peace And Quiet

Totally solid and up to 10% thicker than other entrance doors, an Endurance door can reduce noise from the outside making its way into your home.



Heat reflective skins.

Endurance doors feature cutting-edge CoolSkin® technology, meticulously designed to deliver a lifelike woodgrain texture while safeguarding against common issues associated with composite doors such as delamination, cracking, or bowing.

By reflecting up to 95% of the sun's rays, CoolSkin® technology effectively prevents your Endurance door from overheating. This innovative feature addresses the primary cause of post-installation problems with entrance doors.

Why choose an Endurance door?

Locking Cylinder

Every Endurance door comes with the High Security, Sold Secure Diamond Grade locking cylinder.



High Security Multi-Point Locking System

Our locking systems are tested to Secured By Design specified PAS 24 Security Standards.



Solid Timber Core

48mm thick cross laminated solid timber core makes the Endurance door the most solid and secure on the market.



Moisture Barrier System

Our unique Moisture Barrier System is concealed within the foot of the door - completely protecting the solid timber core of an Endurance door from moisture ingress.



Hardware Accessories

Our hardware accessories have been rigorously tested to ensure their durability - so you can count on them to look great for years to come.



Robust Heat Reflective Door Skin

CoolSkin® technology used to produce our door skins offers a realistic woodgrain texture whilst protecting against delamination, cracking, bowing or warping.



Perfectly Colour Matched Frames

Our door frames are strong, secure and perfectly colour matched to the rest of your Endurance door.



Thermally Toughened Glazing

Our decorative glazing is both thermally toughened and argon-filled, ensuring optimal security and thermal efficiency as standard.

			X	
ENDURANCE		н	-	* Transier



Scan here to view our 360 door app.







Our locking options.

Our range of locking mechanisms offer an exceptional degree of security, meaning you can relax knowing your home is protected by some of the most tried and tested technology available.

Guardian5

Engage the Guardian5 by effortlessly raising the door handle, activating two twin bolts strategically positioned in both the upper and lower sections. Complemented by a key operated deadbolt, this innovative design sets a new standard for security, making the Guardian5 one of the most formidable locking options on the market.

QuadHook+

Introducing the QuadHook+, featuring a cutting-edge 5-point locking mechanism. This system boasts four opposing tensile steel hooks and a key operated deadbolt, seamlessly running the full height of the door. Activate this robust security arrangement with ease by simply lifting the handle, ensuring unparalleled protection for any home.

AV2 Heritage Automatic Lock

Discover enhanced security with the AV2 Heritage locking system. With the locking cylinder positioned in a traditional loftier location, this mechanism automatically engages upon firmly closing the door, with firing pins securing two sturdy tensile steel hooks. Activating the deadbolt is effortless – just turn the key. Internally, exiting is made simple with a user-friendly thumb turn cylinder or key, striking a perfect balance between ease of use and robust security. Designed for doors featuring fixed external handles or finger pull escutcheons, the AV2 Heritage guarantees exclusive entry from the outside using a key once closed.

AV4 / AV4 Heritage Automatic Lock

Embedded within its frame, the AV4 features a magnetic trigger that smoothly activates two sturdy tensile steel hooks the moment the door is firmly closed. For added flexibility, a daytime release function can be used to allow temporary suspension of the automatic locking feature. Perfectly suited for doors equipped with fixed external handles or finger pull escutcheons, the AV4 ensures seamless entry from the outside using a key once closed.



Scan here to learn more about our locking options.



Locking cylinder positions.

Standard Position

The standard locking position of the Guardian5, Quadhook+ and AV4 locking mechanisms are mid-way down the door.









Heritage Position

The AV2 and AV4 automatic locking mechanisms are available in a Heritage variation. This locking position is ideal for bringing a traditional feel to your entrance and can be combined with any of our fixed handle options.

High security locking cylinder.

At Endurance, we believe everyone has the right to feel safe and secure in their own home. That's why every Endurance door comes complete with the innovative Ultimate high-security locking cylinder, one of the most secure locking cylinders in the UK.

The ingenious locking system of the Ultimate locking cylinder knows when it's being attacked. If an attempted breach is detected, an inner mechanism automatically engages to lock down the cylinder and prevent burglars from accessing its internal components.

Lock snapping has become the preferred entry method for UK criminals and the Ultimate locking cylinder has another trick up its sleeve to keep burglars at bay. A sacrificial cut is used so that when the burglar grabs the end of the cylinder, just the tip snaps off, leaving more metal in front of the central locking mechanism as protection.

Having been tested to Sold Secure 'Diamond Grade' standards, the Ultimate locking cylinder has achieved a level of security that far surpasses other locking cylinders on the market.

Every Endurance door is supplied with 5 High-Security Dimple Keys as standard. These keys can only be reproduced by quoting your unique key reference number, so nobody can copy your keys without your consent.



To learn more about our high security locking cylinder, scan the above QR code.



£2000 security guarantee.

We are so confident in the unprecedented level of security offered by the Ultimate High Security Locking Cylinder used in our doors, that in the unfortunate event your home is broken into by means of snapping the cylinder, we will offer £2000 in compensation.



Find out more about our Security Guarantee.

Terms & Conditions apply. See website for full details endurancedoors.co.uk/security-guarantee



You're in safe hands.

We select only the most dedicated and skilled installers to join our Installer Partner Network, ensuring that your Endurance door is installed to the highest standard possible. Our Installer Partners not only have access to the most stylish and secure doors in the UK but also benefit from our extensive knowledge and expertise. We prioritise continuous improvement, providing GQA certified training to our installers at our specialised training facility. Each year, our Installer Partners oversee the installation of tens of thousands of Endurance doors, contributing significantly to our outstanding reputation as the only UK manufacturer rated as excellent on Trustpilot. This accolade is a testament to their expertise and commitment. When choosing one of our Installer Partners, you can trust that you'll receive expert advice in selecting the right door for your home and experience the highest quality installation.

To ensure that our Installer Partners reach our high standards, they must meet the following criteria:

- Have a track record of installing Endurance doors to our agreed fitting standard
- Have a clearly defined customer care policy that places the needs of the homeowner first
- Have clearly defined policies for monitoring service levels and handling complaints
- Have an excellent knowledge our products and take part in specialist training

Find your local installer.



Scan here to find your most local Installer Partner

Beautiful job

Fitters turned up on time and worked continuously. They left no mess whatsoever The new front door looks great. Highly recommend.

Avery pleasant experience

Our installers were very patient and attentive in helping while choosing our door. Their attention to detail was second to none.

Claire

Linda



The only UK manufacturer rated as 5 stars.



Here at Endurance, we encourage our customers to do their own research. After all, you and your family will use the entrance door to your home many times, every day, so it's important you choose the best option available.

Trustpilot is the most highly regarded online review platform in the UK and we have secured over 2,500 independent consumer reviews, of which more than 88% awarded us five stars; this is by no means an accident.

When purchasing an Endurance door through a member of our Installer Partner Network, you're guaranteed to receive the very best experience, from initial contact through to completed installation and beyond. Put simply, when the quality of the Endurance door product is combined with the skill and experience of our Installer Partner Network, the five star reviews look after themselves.

We're the highest-rated door manufacturer in the country, and we plan to keep it that way.



By scanning this QR code, you'll be taken to Trustpilot where you'll be able to read our reviews.

"Really pleased with our new Endurance door. Loads of choice, from door styles, to colours and hardware options. Quality and finish on the door is outstanding. Can't recommend enough." "I am delighted with the door. The quality and workmanship is first class. I am impressed with the attention to detail. One of the main points being the security aspect. As well as that the door is really beautiful." "We are so happy with our new door it exceeds our all our expectations. The build quality cannot be faulted and we are over the moon the the design choices we made."



★ ★ ★ ★ by Carole

★ ★ ★ ★ by Darryl

Our recent projects.



Louise's Project Bristol, South West

"Working with Endurance Doors has been really great from the start. They helped us through the whole process.

When the fitters came they were very accommodating and made me feel really comfortable."

Sarah's Project Wigan, North West

"I'd absolutely recommend Endurance Doors.

We've had lots of visitors who've asked me where our beautiful new door came from and I love talking to them about the whole experience."





Steve & Kay's Project

Shropshire, West Midlands

"I'd definitely recommend Endurance Doors to my family and friends.

The whole process has been really efficient from start to finish and we're thrilled with how finished project looks."

Get Inspired



Scan here to see our entire collection of fabulous Case Studies.



Andy's Project Guildford, South East

"I chose Endurance Doors mainly

because of the quality, but also the vast range of colours, shapes, sizes, glass, everything you can get with it.

The installers were great, it was done within a day."

Rebecca's Project

Mansfield, East Midlands

"I love the style, it looks beautiful, it definitely improved the whole look of the house, it just looks all new and fresh again!

We've had loads of compliments from neighbours, family and friends."





Lisa's Project

Crewe, North West

"We came across Endurance Doors online and they were a brilliant fit, there was lots of choice and modern designs that we liked.

It was really great because we could choose on the inside and the outside, different colours."

The colour collection.

Endurance doors are available in your choice of 19 colours, with the option to choose an alternative colour for the exterior and interior of your door. Most of our customers choose a white internal finish, but with so many different colours available the decision is yours. We're also able to offer perfectly matching door frames for most of our door colours too.


Order Your Colour Samples




Scan the QR code above with your smartphone device, this will take you straight to the 'Request A Sample' page on our website.

*Not available as a matching coloured frame. For doors of this colour we recommend a white or cream frame.

Note: All colours are visual representations only. We recommend you request a sample to see the true colour.



Anthracite Grey RAL Code: 7016



Brilliant Blue RAL Code: 5007



Cream RAL Code: 9001



Claystone NCS Code: 2005-Y50R



Chartwell Green NCS Code: 3010-G10Y



Duck Egg* NCS Code: 2010-R90B



Elephant Grey RAL Code: 7001

Irish Oak RAL Code: 1011



French Navy RAL Code: 5011



Pearl Grey RAL Code: 7038



Rich Red RAL Code: 3011



Schwarz Braun RAL Code: 8022




Golden Oak RAL Code: 8001



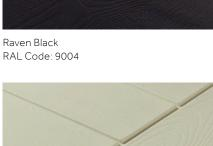
Racing Green RAL Code: 6009



Rosewood RAL Code: 8015



Slate Grey RAL Code: 7015





Sage NCS Code: 4005-G80Y



White RAL Code: 9016

How To Order Your Samples

Ordering from Endurance is as easy as 1,2,3.

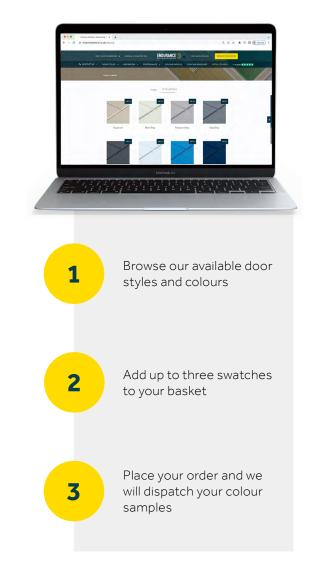
Take the guesswork out of choosing the perfect colour for your beautiful new Endurance door by requesting up to 3 free colour samples from our website.

Simply scan the QR code below or visit endurancedoors.co.uk/colours to choose from our range of 19 fabulous colours.

Once you've received your samples, you'll have the opportunity to view them in the exact lighting and location your door is going to be installed. This will give you a chance to see whether your chosen colours complement the brick or rendering of your home.



Scan this QR code to order your free samples.



Finished with your colour sample?

Return To Us For Free

If you wish to return your colour samples to us, you can send them back with the Free Post Envelope delivered with your order.

Return To Your Installer

You can return your colour samples to your installer when they come to install your door, they will be able to reuse them to help future customers decide on the perfect colour for their home.

Recycle / Reuse

If you would like to dispose of your colour samples, they are produced out of recyclable materials collected by most local authorities. Alternatively, why not think of some creative ways to reuse them?

to E

How to create your dream door.

Take the guess work out of creating your dream entrance with our innovative online door designer.

Create

Explore our comprehensive range of door designs, colours, hardware, and glazing options to create your dream Endurance door.


Perfect

Create multiple different designs and experiment with contrasting styles and features.

Visualise

Upload photography of your home and you'll be able to digitally impose your shortlisted door designs to get a real-world vision of your completed project.





The Classic Collection

Our range of classic doors are traditional, timeless designs that have been inspired by the entrance doors of the Georgian and Victorian eras. If you're looking to add some period charm to your home, the Classic Collection is your range of choice.







Hope







Ben Nevis



Elbrus

Berwyn

Bowmont



Cheviot

Lomond

Pelmo

Eiger



McKinley



Pentland



Mont Blanc Monte Rosa

Etna





Snowdon



Olympus

Tate

Lingmell



Walton

Wentwood

CLASSIC COLLECTION RANGE



Ben Nevis French Navy



Eiger French Navy / Spring



Lomond Elephant Grey / Spring



Berwyn Racing Green / Satin



Rich Red / Sarah



Etna Duck Egg / Twilight



McKinley Raven Black



Hope Elephant Grey / Riviera



Mont Blanc Schwarz Braun / Riviera



Cheviot Pearl Grey / Fabian



Lingmell Duck Egg / Riviera



Monta Rosa French Navy /Twilight



Monte Viso Brilliant Blue / Vignette



Snowdon Claystone / Linear



Olympus Claystone / Satin



Pentland Duck Egg / Clear



Scafell Pearl Grey / Prism



Snowdon Georgian Raven Black / Satin



Tate Pearl Grey / Satin



Walton French Navy / Ennis

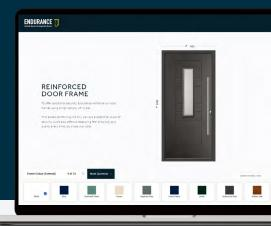


Wentwood Duck Egg / Spring

Your door your way

Design your own dream composite doors using our exciting Virtual Home Door Designer. You can even view your completed design on your own home.

endurancedoors.co.uk






Get the look

CLASSIC & CAPTIVATING

Come home to an entrance that's brimming with period charm, when you choose a door design from our timeless Classic Collection.





DOOR STYLE Etna

With its large glazed area, detailed panelling and authentic woodgrain finish the Etna is based on a traditional door design from the Victorian era.



Adding a contemporary element to this classic entrance, Slate Grey has been used here along with a simplistic glazing style to create a truly elegant look.



A twist on a classic Satin glass design, Virtue has a clear etched border, adding to the beautiful simplicity of this style.



HANDLE Classic Pull Knob KNOCKER Heritage Bullring



View The Classic Range

View our Classic & Captivating Style Guide online Scan this code with the camera on your Smartphone to get inspired now.

Scan me





The Country Collection

Designs full of rural charm. Doors from our Country Collection feature authentic shiplap detailing, giving them a rustic, handmade appeal. Choose one of our neutral shades such as Sage or Claystone to complete the country look.



The minimum and maximum dimensions are determined by our standard specification, which includes a 52mm PVC threshold, 72mm PVC outer frame, and lever/lever handle

COUNTRY COLLECTION RANGE



Abbott Irish Oak / Bullion



Algas Golden Oak / Comete



Brecon Duck Egg



Bredon Chartwell Green



Bruce Anthracite Grey / Reeded



Kit Irish Oak / Fabian



Cleeve Pearl Grey / Satin



Knott Chartwell Green / Spring



Esk Irish Oak / Harmony



Lingmoor Sage / Deco



Hallin Pearl Grey / Virtue



Malvern Claystone / Fabian



Mardale Pearl Grey



Stanley Golden Oak / Bullion



Nab Pearl Grey / Harmony



Starling Sage / Bullion



Rushmore Chartwell Green / Spring



Tove Irish Oak / Satin



Sanford Georgian Irish Oak / Satin



Tyree Chartwell Green / Riviera

Stable doors

Many of our stylish door designs are also available as Stable Doors. Visit our Virtual Home Door Designer to add some rural charm to your home.

endurancedoors.co.uk













The Tyree is ideal for adding instant country charm to any property. The simple glazing panel offers the balance of letting in light and maintaining privacy.



Popular for its muted tone, Pearl Grey has been used here to create a charming yet understated look for this entrance, allowing the beautiful flowers to take centre stage.



Despite its straight lines and unfussy design, Harmony glazing perfectly complements many of the doors styles within our Country range.

) HARDWARE


HANDLE Finger Pull LETTERPLATE Classic

View The Country Range

View our English Cottage Style Guide online. Scan this code with the camera on your Smartphone to get inspired now.







The Urban Collection

This collection embodies a modern and contemporary aesthetic frequently observed in urban settings and city residences. They feature sleek lines and minimalist designs, reflecting the essence of urban living and modernity.



Alto





Kuppe

Grasmoor



Antero

Куо







May

Fuji

Pen

URBAN COLLECTION RANGE



Alto Schwarz Braun / Riviera




Alto Pearl Grey / Virtue



Aneto Irish Oak / Clear







Antero Golden Oak / Bullion



Antero Anthracite Grey / Satin



Fuji French Navy / Nova



Fuji Irish Oak / Ennis



Grasmoor Raven Black



Grasmoor Golden Oak



Kyo Pearl Grey / Comete



Kyo Georgian Elephant Grey / Satin



Kuppe Schwarz Braun / Comete



May Pearl Grey / Satin



Kuppe Golden Oak / Virtue



Kuppe Irish Oak / Opal



Mayon Pearl Grey



May Anthracite Grey / Clear



Meron Golden Oak / Riviera



Nanda French Navy / Riviera



Mayon Anthracite Grey

Nanda Golden Oak / Satin



Pen Raven Black / Satin



Pen Elephant Grey / Fabian





MODERN LUXE

This style embodies a modern and contemporary aesthetic, featuring sleek lines and minimalist designs.







DOOR STYLE Fuji

The Fuji offers an ultra modern style with a large glazed area that allows natural light to fill your hallway.

GLAZING Clear

Clear glazing ensures there's no obstruction to natural light, perfect for entrance porches.



COLOUR Anthracite Grey

A very popular choice for creating a modern aesthetic, Anthracite Grey is particularly striking when combined with a white rendered exterior.



HANDLE 900mm Pull Handle

A stainless steel pull handle provides a complementary yet eye catching addition to any Anthracite Grey entrance.

View The Urban Range

View our Modern Luxe Style Guide online. Scan this code with the camera on your Smartphone to get inspired now.

Scan me



Double doors.

Give your entrance instant wow-factor with a set of solid and secure double doors from Endurance. Our double doors are available in an extensive range of styles and finishes, and to offer versatility some of our designs available as an offset double door too.

Our full range of double door designs are available to view on our Door Designer at endurancedoors.co.uk



Scan here to find out more about our double doors.





ABBOTT Colour: Claystone Glass: Satin



PEN Colour: Golden Oak Glass: Satin





TYREE Colour: Elephant Grey Glass: Riviera



MAY Colour: Duck Egg Glass: Satin



ALTO Colour: Anthracite Grey Glass: Comete

Stable doors.

Open up the inside of your home with our range of stable door designs. Suitable as both a front and back door, our extensive range of styles and colours are the ideal way to add a personal touch to your home.

Endurance stable doors come with two completely separate locks, with a high strength centre gear box, a handle operated top lock and a key / thumb turn operated bottom lock. These locks come keyed alike, meaning both locks can be opened with a single key.

- The key operated bottom lock escutcheon is available in a variety of finishes
- The internal centre locking bolt is available in gold and chrome finishes

Stable doors offer advantages and uses in various settings. Some of these include:

Ventilation and Light

By opening the top half of the door while keeping the bottom half closed, fresh air and natural light can enter the space, providing ventilation and illumination.

Charm and Aesthetics

Stable doors have a distinctive and charming appearance, adding character to homes. They are often associated with rural or farmhouse-style architecture.







Scan here to find out more about our stable doors.



MALVERN Colour: Irish Oak Glass: Opus





RUSHMORE GEORGIAN Colour: Anthracite Grey Glass: Clear



MARDALE Colour: Golden Oak



SANFORD Colour: Duck Egg Glass: Linear

Side panels & toplights.

Create a sense of grandeur in your home with our range of stunning side panels, lights and toplights.

Opt to fill your home with natural light with a fully glazed side or toplight or complement your chosen Endurance door design with a perfectly matching side panel.

Our full range of side panels, lights and toplights are available to view on our Door Designer at endurancedoors.co.uk





Scan here to design your dream door.





Double matching sidelight with midrails





Door with double sided matching sidelights



Double half flag sidelights



Toplight with sidelight left



Glazing options.

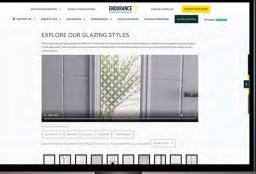
Whether you're looking to create a light and airy hallway or private entrance, our range of glazing options make it easy to achieve your desired look.

All of our glass designs have been thermally toughened or laminated, resulting in a glazing range that is both strong and secure as well as stylish.

Virtual glazing showroom.

Take the guess work out of choosing the perfect glazing style for your Endurance door with our virtual glazing showroom.

Our entire range of glazing designs can be viewed in high definition online, enabling you to see the intricate details of our styles and explore the level of privacy offered by each.





Scan here to view high resolution videos of our glazing options.

Glass: Clara

ADINA



BULLION



CLARA



Opacity











DIAMONDS Triple Glazed





Opacity

DIAMONTE




ELEGANCE

Triple Glazed



ELIZABETH




Available in red & blue

ENNIS









Opacity



GRAPHITE



HARMONY



IRIS



JEWEL Triple glazed






Opacity

JOY




KERNER



LINEAR



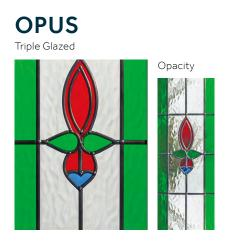




OPAL Triple glazed


















REEDED



SARAH



SATIN



SIMPLICITY Triple Glazed





SPRING



TWILIGHT Triple glazed

NEW FOR 2024







Backing glasses.

Alternatively, you can choose to combine a clear front pane of glass with any of these backing glass designs, creating a simplistic glazing design which still delivers privacy. This option is available on all Endurance door styles.

AUTUMN



CHARCOAL STICKS



EVERGLADE





CONTORA



MINSTER

Opacity



COTSWOLD





STIPPOLYTE





Glazing Matrix.

Use our glazing matrices to see if your chosen Endurance door design is available with your favourite glazing style.

Classic Glazing Options.

Glass Style	Ben Nevis	Berwyn	Bowmont	Cheviot	Eiger	Eiger Georgian	Etna	Hope	Lingmell	Lomond	McKinley	Mont Blanc	Monta Rosa	Monte Viso	Olympus	Pentland	Scafell	Snowdon	Snowdon Georgian	Tate	Walton
Adina							Х						Х		Х			Х		Х	
Bullion												Х									
Clara			Х				Х					Х	Х				Х				Х
Clarence		Х	Х	Х	Х		Х	Х	Х	Х		Х	Х	Х			Х	Х		Х	Х
Clear		Х	Х	Х	Х	Х	Х	Х	Х	Х		Х	Х	Х	Х	Х	Х	Х	Х	Х	Х
Comete		Х	Х	Х	Х		Х	Х	Х	Х		Х	Х	Х			Х	Х		Х	Х
Deco							Х						Х					Х		Х	
Diamonds							Х						Х								
Diamonte			Х	Х	Х		Х					Х	Х		Х			Х		Х	Х
Elegance			Х	Х	Х		Х					Х	Х		Х			Х		Х	Х
Elizabeth		Х	Х	Х	Х		Х	Х		Х		Х	Х	Х							Х
Ennis		Х	Х	Х	Х		Х	Х	Х	Х		Х	Х	Х	Х	Х	Х	Х		Х	Х
Fabian		Х	Х	Х	Х		Х	Х	Х	Х		Х	Х	Х			Х	Х		Х	Х
Graphite			Х	Х	Х		Х					Х	Х		Х		Х	Х		Х	Х
Harmony			Х	Х	Х		Х		Х			Х	Х		Х		Х	Х		Х	Х
lris							Х						Х								
Jewel			Х				Х					Х	Х				Х				Х
Joy																	Х				
Kerner							Х						Х				Х				
Linear							Х						Х					Х		Х	
Nova			Х				Х					Х	Х				Х				Х
Opal			Х	Х	Х		Х					Х	Х		Х			Х		Х	Х
Opus		Х	Х				Х	Х		Х		Х	Х	Х							Х
Prism			Х				Х					Х	Х				Х				Х
Reeded			Х				Х					Х	Х				Х				Х
Riviera		Х	Х	Х	Х		Х	Х	Х	Х		Х	Х	Х			Х	Х		Х	Х
Sarah		Х	Х	Х	Х		Х	Х	Х	Х		Х	Х	Х	Х		Х	Х		Х	Х
Satin		Х	Х	Х	Х	Х	Х	Х		Х		Х	Х	Х	Х	Х	Х	Х	Х	Х	Х
Simplicity			Х				Х					Х	Х				Х				
Spring		Х	Х	Х	Х		Х	Х	Х	Х		Х	Х	Х	Х		Х	Х		Х	Х
Twilight			Х				Х					Х	Х				Х				Х
Vignette		Х	Х				Х	Х		Х		Х	Х	Х			Х				Х
Virtue		Х	Х	Х	Х			Х		Х		Х	Х	Х			Х	Х		Х	Х

46

Country Glazing Options.

Glass Style	Door Style	Abbott	Algas	Bleaklow	Brecon	Bredon	Bruce	Calva	Cleeve	Coombe	Eldon	Esk	Hallin	Holme	Kea	Kentmere	Ketu	Kit	Knott	Lingmoor	Malvern	Mardale	Mixen	Nab	Rushmore	Rushmore Georgian	Sanford	Sanford Georgian	Stanley	Starling	Totes	Tove	Tyree
Adina										Х					Х					Х			Х		Х		Х						
Bullion		Х						Х	Х		Х		Х	Х		Х			Х					Х					Х	Х			
Clara			Х				Х	Х		Х		Х	Х	Х				Х	Х	Х	Х		Х	Х					Х			Х	Х
Clarence		Х	Х				Х	Х		Х		Х	Х	Х				Х	Х	Х	Х		Х	Х	Х		Х		Х			Х	Х
Clear		Х	Х	Х			Х	Х	Х	Х	Х	Х	Х	Х	Х	Х	Х	Х	Х	Х	Х		Х	Х	Х	Х	Х	Х	Х	Х	Х	Х	Х
Comete		Х	Х	Х			Х	Х		Х		Х	Х	Х			Х	Х	Х	Х	Х		Х	Х	Х		Х		Х		Х	Х	Х
Deco										Х										Х			Х		Х		Х						
Diamonds										Х										Х			Х										
Diamonte		Х	Х					Х		Х		Х	Х	Х	Х			Х	Х	Х	Х		Х	Х	Х		Х		Х			Х	Х
Elegance		Х	Х					Х		Х		Х	Х	Х	Х			Х	Х	Х	Х		Х	Х	Х		Х		Х			Х	Х
Elizabeth		Х	Х					Х		Х		Х	Х	Х				Х	Х	Х	Х		Х	Х					Х			Х	Х
Ennis		Х	Х	Х			Х	Х	Х	Х	Х	Х	Х	Х	Х	Х	Х	Х	Х	Х	Х		Х	Х	Х		Х		Х		Х	Х	Х
Fabian		Х	Х	Х			Х	Х		Х		Х	Х	Х			Х	Х	Х	Х	Х		Х	Х	Х		Х		Х		Х	Х	Х
Graphite		Х	Х				Х	Х		Х		Х	Х	Х	Х			Х	Х	Х	Х		Х	Х	Х		Х		Х			Х	Х
Harmony		Х	Х				Х	Х		Х		Х	Х	Х	Х			Х	Х	Х	Х		Х	Х	Х		Х		Х			Х	Х
lris										Х										Х			Х										
Jewel		Х	Х				Х	Х		Х		Х	Х	Х				Х	Х	Х	Х		Х	Х					Х	Х		Х	Х
Joy							Х																										
Kerner							Х			Х										Х			Х										
Linear										Х										Х			Х		Х		Х						
Nova			Х				Х	Х		Х		Х		Х				Х	Х	Х	Х		Х	Х					Х			Х	Х
Opal		Х	Х					Х		Х		Х	Х	Х	Х			Х	Х	Х	Х		Х	Х	Х		Х		Х			Х	Х
Opus		Х	Х					Х		Х		Х	Х	Х				Х	Х	Х	Х		Х	Х					Х			Х	Х
Prism		Х	Х				Х	Х		Х		Х	Х	Х				Х	Х	Х	Х		Х	Х					Х			Х	Х
Patterned		Х	Х				Х	Х	Х	Х	Х	Х	Х	Х	Х	Х		Х	Х	Х	Х		Х	Х	Х	Х	Х	Х	Х	Х		Х	Х
Reeded			Х				Х			Х	Х	Х	Х	Х				Х	Х	Х	Х		Х	Х					Х			Х	Х
Riviera		Х	Х	Х			Х	Х		Х		Х	Х	Х			Х	Х	Х	Х	Х		Х	Х	Х		Х		Х		Х	Х	Х
Sarah		Х	Х				Х	Х		Х		Х	Х	Х	Х			Х	Х	Х	Х		Х	Х	Х		Х		Х			Х	Х
Satin			Х	Х					Х	Х	Х					Х	Х	Х										Х	Х	Х	Х	Х	Х
Simplicity		Х					Х			Х			Х						Х				Х						Х				
Spring		Х	Х					Х		Х		Х	Х		Х			Х		Х	Х			Х	Х		Х		Х			Х	Х
Twilight		Х						Х		Х			Х							Х			Х						Х				Х
Vignette		Х						Х		Х			Х							Х			Х						Х				Х
Virtue		Х					Х	Х		Х			Х							Х				Х	Х		Х		Х				Х

Urban Glazing Options.

Glass Style	Alto	Aneto	Antero	Fuji	Grasmoor	Kuppe	Kyo	Kyo Georgian	May	Mayon	Meron	Nanda	Pen
Adina	Х					Х							
Bullion		Х	Х										
Clara	Х			Х		X							
Clarence	Х	Х		Х		X	Х				X		
Clear	Х	Х	Х	Х		Х	Х	Х	Х		Х	Х	Х
Comete	Х	Х		Х		X	Х				X	Х	Х
Deco	Х					Х							
Diamonds	Х					X							
Diamonte	Х	Х				X	Х				Х		
Elegance	Х	Х				X	Х				X		
Elizabeth	Х	Х				Х	Х				Х		
Ennis	Х	Х	Х	Х		X	Х				Х	Х	Х
Fabian	Х	Х		Х		Х	Х				Х	Х	Х
Graphite	Х	Х		Х		X	Х				Х		
Harmony	Х	Х		Х		X	Х				Х		
lris	Х					X							
Jewel	Х	Х		Х		Х							
Joy				Х									
Kerner	Х			Х		Х							
Linear	Х					Х							
Nova	Х			Х		Х							
Opal	Х	Х				Х	Х				Х		
Opus	Х	Х				Х							
Patterned	Х	Х	Х	Х		X	Х	Х	Х		Х		
Prism	Х	Х		Х		X							
Reeded	Х			Х		Х							
Riviera	Х	Х		Х		Х	Х				Х		
Sarah	Х	Х		Х		Х	Х				Х		
Satin	Х	Х	Х	Х		Х	Х	Х	Х		Х	Х	Х
Simplicity	Х			Х		X							
Spring	Х	Х		Х		Х	Х				Х		
Twilight	Х	Х		Х		Х							
Vignette	Х	Х		Х		Х							
Virtue	Х	Х		Х		Х	Х				Х		


Choosing your glazing.

Take the guess work out of choosing the perfect glazing style for your Endurance door with our virtual glazing showroom.

Our entire range of glazing designs can be viewed in high definition online, enabling you to see the intricate details of our styles and explore the level of privacy offered by each.

Scan the QR code with your smart phone or visit endurancedoors.co.uk to discover your perfect glazing design.





Hardware options.

Add the finishing touch to your stylish, solid and secure Endurance door with our wide range of hardware options. There are 8 different hardware colours available, so you're bound to find the right aesthetic for your beautiful new door in a quick and simple way.

What's more, you'll benefit from an extensive 10-year warranty across our entire hardware range – providing you with peace of mind.

HARDWARE DISPLAY

Endurance Show Centre

Use our 3D visualisation tool.





Scan here to view each piece of furniture in detail and in all available colours.





Windsor Lever / Lever Handle

Windsor Lever / Pad

Pull Knob



Letterplate







Visit endurancedoors.co.uk or scan this QR code to view 3D spins of our hardware.

Architectural hardware.

The architectural range delivers modern features that enhance the overall design, functionality, and aesthetic appeal of your door. Available in 3 eye catching colours, the entire range is perfectly co-ordinated to give a sleek and uniform look.

Handles





Knocker



Lever / Lever Handle

Lever / Pad Handle

Letterplate






When selecting items of hardware from different ranges, please be aware that there may be slight variations in colour and finish.

Heritage hardware.

A range that incorporates the charm and character of past eras into contemporary spaces. It adds a sense of history and authenticity, creating a unique and timeless look.





When selecting items of hardware from different ranges, please be aware that there may be slight variations in colour and finish.

Stainless steel hardware.

Designed to offer a sleek, modern aesthetic, the stainless steel range of hardware features rounded details and smooth curves.

Handles







Visit endurancedoors.co.uk or scan this QR code to view 3D spins of our hardware.

Premium hardware.

Manufactured from the highest quality 316 Marine Grade Stainless Steel, our premium range will deliver the contemporary aesthetic sought for any modern home. When handling any of these accessories, you'll be struck by their quality, weight, and luxurious finish. Accessories within this range are available in stainless steel or matte black.


Handles Round Pull Knob Square Pull Knob Escutcheon Lever Rose Handle Lever/ Lever Handle Knocker Letterplate Square Pull Handle Available in 900mm & 1200mm lengths. Matte Black only available in 1200mm **Available Colours**

Matte Black Stainless Steel

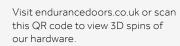
Forged hardware.

Our Forged range was developed to replicate the finish of traditional iron forged hardware, with the benefits of state-of-the art manufacturing. Modern manufacturing methods ensure a repeatable finish to deliver a polished but hand-made look. Choose this classic look to create a lasting first impression to your guests.

Handles







Nature hardware.

Charming and whimsical, this range of nature inspired designs will bring character to any entranceway. Our collection of stylish, eye catching, and unique door knockers are sure to make a lasting first impression and are ideal to add a personal touch to the entrance of your home.

Bee Knockers











Bee Bullring Knockers



Brass

Nickel





Shell Knockers

Nickel

Brass

Nickel

Pewter

Dragonfly Knockers



Pewter



Black

Nickel





Bronze





Brass

Heritage Brass



Nickel









Lever Rose handle.

Introducing our new Lever Rose handle, designed for seamless exit from auto-locking doors from the inside. Installed on the interior side and paired with an external pull bar, it offers enhanced convenience as an alternative to a thumb turn. Available in three elegant finishes: Stainless Steel, Premium Stainless Steel, and Premium Matte Black.



Standard Stainless Steel



Premium Stainless Steel



Premium Matte Black

TOUCHKEY Highly secure versatile keyless entry.

ERA TouchKey is a highly secure versatile keyless entry and exit solution, that uses multi-level authentication. It combines traditional mechanical door hardware with world-renowned smarter technology, offering a new way to access a home without needing a key.

A complete security solution that includes the auto fire multi-point lock, smarter handle and anti-bump cylinder. With built-in security features across the whole system to reduce the risk of forced entry, the mechanical hardware and latest smarter technology work seamlessly together.

TouchKey can be used as a stand alone door security solution or as part of the wider ERA smart ecosystem. That includes smart alarms, video doorbell and cameras, providing consumers with an integrated smart home solution from one mobile app.

Other innovative features of the ERA app include, full control to set permissions, the ability to check activity and Digital eKeys for friends and family. The removable communication module can be updated later if required (by the homeowner), which when connected with an ERA Smart hub, will allow the door handle to be remotely unlocked using their smartphone from anywhere in the world.

Available colours



Chrome

Graphite

Unlock your home using:



Smart Home App





Fingerprint







Behind your door.

At Endurance we know that sustainability is a key consideration for many of our customers and it is just as important to us as we know it is to you. After over 30 years in production, we are constantly adapting our material sourcing and processing to ensure the greenest decisions are made for our planet.

A Carbon Balanced Business

We are a member of Carbon Neutral Britain, an agreement that allows us to assess our climate impact and develop strategies to offset our unavoidable emissions. This can be achieved through the protection and restoration of carbon-rich habitats, something we currently address with the sourcing of our timber core.

Environmentally Concious

For our famed solid timber core, we only use 100% traceable wood from sustainably managed Finnish Forests. In fact, for each tree felled four more seedlings are planted in its place. These forests are currently growing 40% faster than they are being used and the production process of our solid timber core from the forest floor to the mill is carbon negative.

A Low Carbon Door

Not only does Endurance use very little carbon creating processes or materials its production, but the solid timber core in each Endurance door also acts as a carbon sink, capturing and storing approximately 1 tonne of CO² in every 1m³ of our product.

Environmentally Friendly

Throughout our manufacturing processes we have implemented an extensive recycling programme which means that 0% of our waste goes to landfill. We recycle and reuse all components in our manufacturing process, ensuring a sustainable and ethical approach to our waste management.

Additionally, we deliver our composite doors in the most fuel-efficient way possible as we are conscious of the emissions produced during transportation. We closely monitor our transport schedules to ensure maximum efficiency.

Our accreditations:



Endurance doors are tested to:

BS EN 6375-1:2015 + A1:2016

Air permeability, resistance to wind load & watertightness

BS EN ISO 10140-2:2010 Classification for airborne sound insulation

BS 6375-2:2009

Classification for operation and strength characteristics

BS EN 10077-1:2017

Classification for thermal performance of doors

PAS 24 :2022+A1*

Enhanced security performance requirements for doorset

*Must be ordered as a Secured By Design compliant specification





Tel: 01652 659 259 Email: sales@endurancedoors.co.uk Web: endurancedoors.co.uk Address: Cranidge House, Bridge Street, Brigg, North Lincolnshire, DN20 8NF

All colours and images are a visual representation only. We recommend you request to see colour samples from your chosen Installer Partner. Slight variations in colours and finish may occur due to the handcrafted nature of the product or the limitations of the printing process. As it is company policy to improve products and materials, changes to specifications may be made from time to time without prior notice. V3October 2024